

IMTC Core Group Meeting Agenda

Thursday, October 17, 2019

Remote meeting access

United States: <u>+1 (312) 757-3117</u> Canada: <u>+1 (647) 497-9373</u> Access Code: 350-700-845

Please join from your computer, tablet or smartphone.

https://www.gotomeet.me/wcog/im tc-core-group-meeting-3

9:00am – 12:00pm @ Bellingham Cruise Terminal, Bellingham, WA 355 Harris Avenue, Bellingham, WA 98225

- 1. Welcome and introductions
- 2. Current event updates
- 3. Cross-border bus carriers roundtable

Discussion with regional operators of scheduled cross-border bus service regarding service challenges, trends, facilities, and possible applications of information technology to border processing and operations

4. **Beyond Preclearance Coalition** – Solomon Wong, InterVISTAS Consulting

Overview and update on public and private initiatives to apply technologies and institutional strategies to improve cross-border efficiency for travel and trade across modes

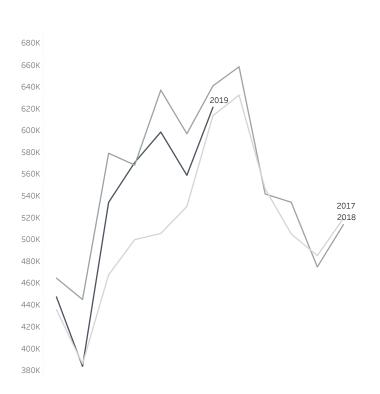
5. Evaluating options for pre-primary processes for cross-border trucks

Discussion of elements of screening and information collection that could occur prior to arrival at the primary inspection booth

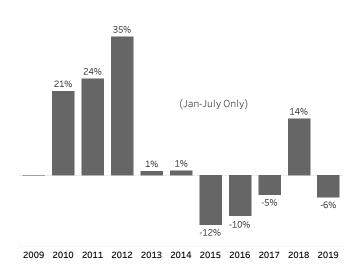
- 6. Volumes and trends John Dahm, Assistant Port Director, Passenger, US CBP
 - Review of spring and summer 2019 regional cross-border traffic volumes and discussion of trends and emerging strategies for future operations
- 7. **Ultra-High Speed Rail Ground Transportation Business Case Analysis** *Jason Beloso, WA State Department of Transportation Rail Division*
 - Overview of the July analysis and next steps

CROSS-BORDER VOLUME COMPARISONS (Southbound only)

3 Years of Monthly Car Volumes



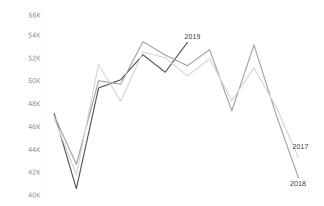
Car Volume YOY



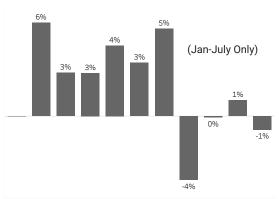
(Jan-July Only)

Port	Mode	2017	2018	2019
Peace Arch/Douglas	NEXUS	640,409	713,076	717,120
	READY	8,566	8,100	9,649
	STANDARD	671,821	686,196	615,406
Pacific Highway	NEXUS	322,889	410,682	378,754
	STANDARD	507,373	608,929	572,316
Lynden/Aldergrove	STANDARD	277,226	343,724	333,767
Sumas/Abb-Huntingdon	NEXUS	94,397	91,931	95,774
	READY	12,190	16,970	10,024
	STANDARD	375,172	441,637	407,538
Pt Roberts/Boundary Bay	NEXUS	229,172	268,601	252,133
	STANDARD	298,072	340,727	320,691

3 Years of Monthly Truck Volumes

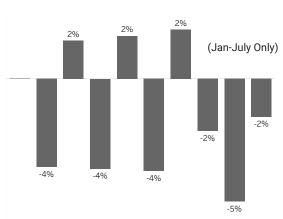


Truck Volume YOY



2009 2010 2011 2012 2013 2014 2015 2016 2017 2018 2019

Bus Volume YOY



2010 2011 2012 2013 2014 2015 2016 2017 2018 2019

(Jan-July Only)

Port	Mode	2017	2018	2019
Pacific Highway	BUS	8,628	8,233	8,044
	TRUCK	216,449	217,631	220,676
Lynden/Aldergrove	BUS	6	20	14
	TRUCK	25,877	26,851	23,907
Sumas/Abb-Huntingdon	BUS	264	165	240
	TRUCK	92,949	93,478	91,970
Pt Roberts/Boundary Bay	BUS	232	240	221
	TRUCK	7,931	8,499	7,087