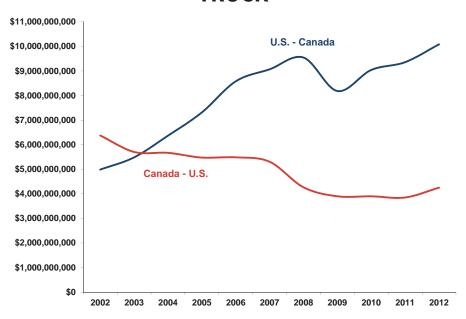
# U.S. - CANADA TRADE VALUE BY MODE

These charts show the value of U.S. and Canadian exports crossing the Cascade Gateway ports-of-entry. All figures are based on declared trade value. Transshipments are not included.

### **TRUCK**



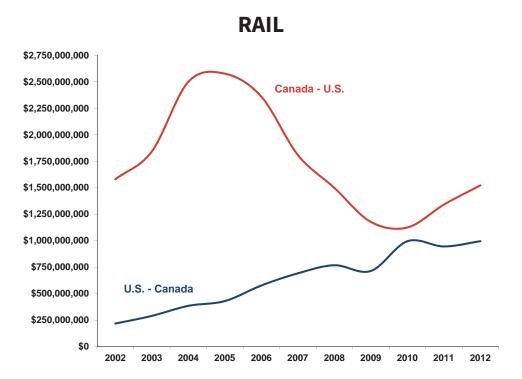
Truck		
	U.S Canada*	Canada - U.S.*
2002	\$4,985	\$6,373
2003	\$5,483	\$5,704
2004	\$6,367	\$5,667
2005	\$7,312	\$5,475
2006	\$8,577	\$5,485
2007	\$9,068	\$5,305
2008	\$9,545	\$4,265
2009	\$8,184	\$3,899
2010	\$9,040	\$3,898
2011	\$9,358	\$3,850
2012	\$10,083	\$4,249

<sup>\*</sup> Figures are in millions and adjusted to 2000 U.S. Dollars, based on U.S. Department of Labor Bureau of Labor Statistics import and export price indices.

**Data sources:** U.S. Bureau of Transportation Statistics **Data compiled by:** Whatcom Council of Governments

# U.S. - CANADA TRADE VALUE BY MODE

These charts show the value of U.S. and Canadian exports crossing the Cascade Gateway ports-of-entry. All figures are based on declared trade value. Transshipments are not included.



Rail		
	U.S Canada*	Canada - U.S.*
2002	\$217	\$1,580
2003	\$290	\$1,842
2004	\$385	\$2,499
2005	\$430	\$2,577
2006	\$577	\$2,360
2007	\$692	\$1,810
2008	\$768	\$1,499
2009	\$714	\$1,177
2010	\$995	\$1,125
2011	\$946	\$1,341
2012	\$995	\$1,523

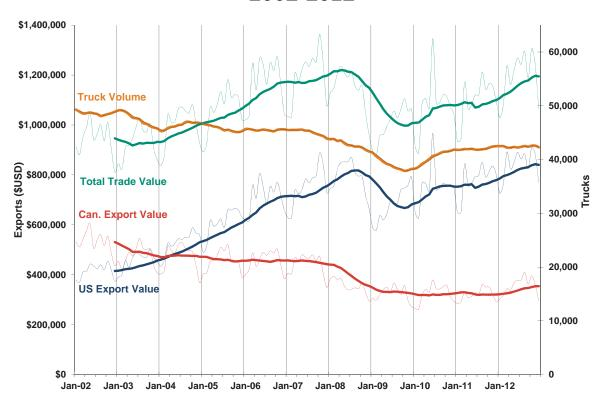
<sup>\*</sup> Figures are in millions and adjusted to 2000 U.S. Dollars, based on U.S. Department of Labor Bureau of Labor Statistics import and export price indices.

**Data sources:** U.S. Bureau of Transportation Statistics **Data compiled by:** Whatcom Council of Governments

## **TRUCK VOLUME & TRADE VALUE**

This chart compares truck volume with trade value for all commercial ports-of-entry. Export values have been adjusted to 2000 USD based on the Bureau of Labor Statistics import and export price indices. Thin lines show monthly values and thicker lines plot a moving average to smooth seasonal variability. Monthly truck volumes are an average of northbound and southbound totals.

### 2002-2012





Trucks queue for inspection at Pacific Highway Port-of-Entry