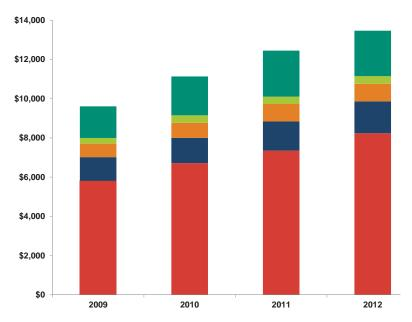
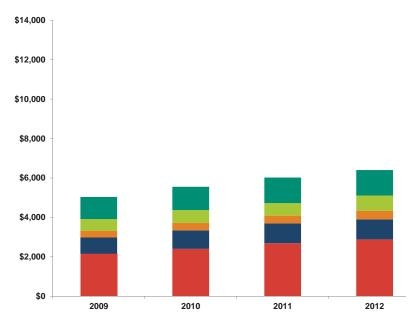
CASCADE GATEWAY U.S. - CANADA TRUCK TRADE BY COMMODITY





CANADA TO U.S.A.

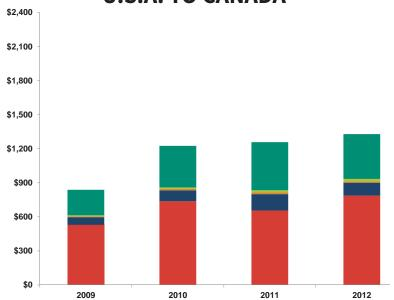


Figures are in millions.

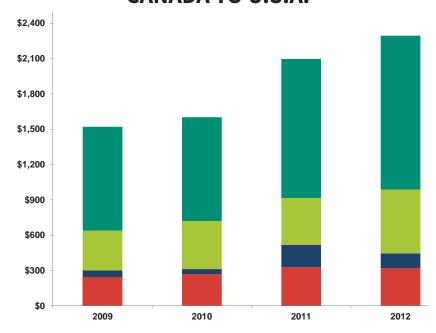
CASCADE GATEWAY U.S. - CANADA RAIL TRADE BY COMMODITY



U.S.A. TO CANADA



CANADA TO U.S.A.



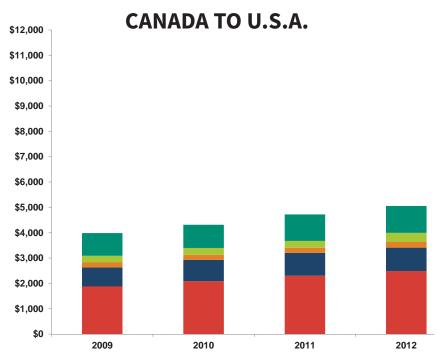
Figures are in millions.

Source: THE IMTC PROGRAM at www.theIMTC.com/data

PACIFIC HIGHWAY TRUCK TRADE BY COMMODITY



U.S.A. TO CANADA \$12,000 \$11,000 \$10,000 \$9,000 \$8,000 \$7,000 \$6,000 \$5,000 \$4,000 \$3,000 \$2,000 \$1,000 \$0 2009 2010 2011 2012



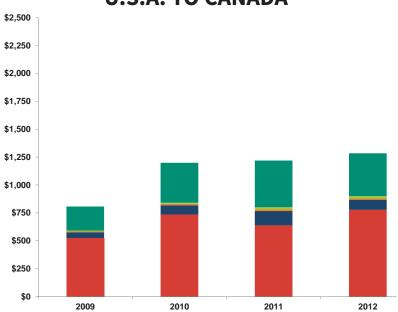
Figures are in millions.

Source: THE IMTC PROGRAM at www.theIMTC.com/data

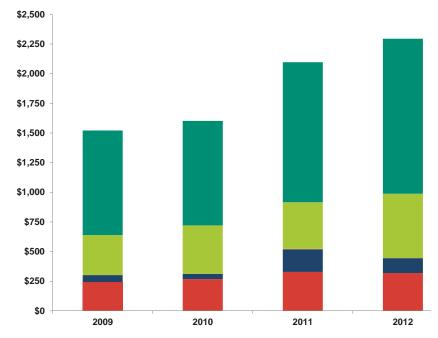
PACIFIC HIGHWAY RAIL TRADE BY COMMODITY



U.S.A. TO CANADA



CANADA TO U.S.A.

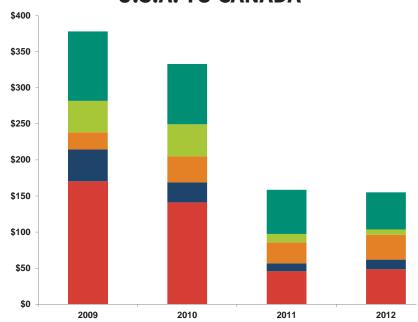


Figures are in millions.

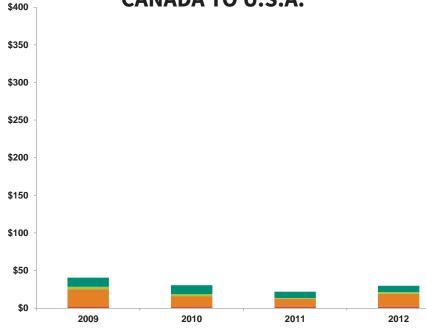
LYNDEN / ALDERGROVE TRUCK TRADE BY COMMODITY



U.S.A. TO CANADA



CANADA TO U.S.A.



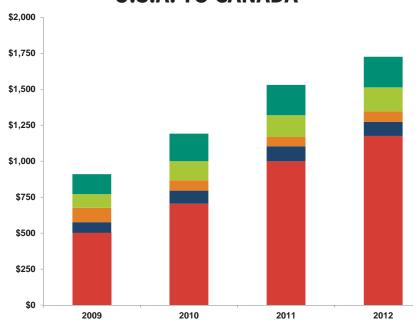
Figures are in millions.

Source: THE IMTC PROGRAM at www.theIMTC.com/data

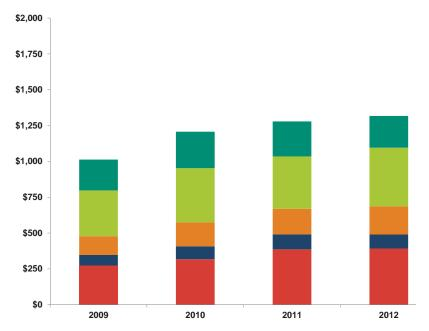
SUMAS / ABBOTSFORD-HUNTINGDON BY COMMODITY



U.S.A. TO CANADA



CANADA TO U.S.A.



Figures are in millions.